# One Mahurangi Summary

## January 2023

<b>PRECINCT</b> <b>One Mahurangi</b> Spend Transactions	\$22.4M 378.4K	-5.8% -2.7%
<b>REGION</b> <b>Auckland Region</b> Spend Transactions	\$1,969.9M 39.5M	+2.9% +1.6%
NATIONAL New Zealand Spend Transactions	\$6,216.2M 127.2M	+3.7% +2.1%

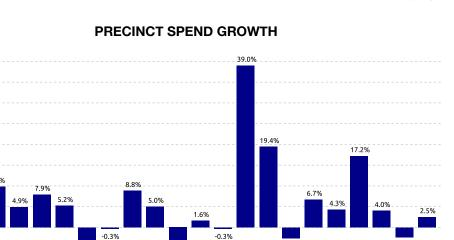
# Last 12 Months

### PRECINCT

One Mahurangi		
Spend	\$256.3M	+10.4%
Transactions	4.2M	+9.6%

#### REGION

<b>Auckland Region</b>		
Spend	\$24,250.1M	+14.8%
Transactions	488.0M	+8.4%
NATIONAL		
New Zealand		
Spend	\$72,874.9M	+10.1%
Transactions	1,488.5M	+3.7%



-2.6%

40.0% 35.0% 30.0% 25.0%

20.0%

15.0% 10.0%

5.0%

0.0%

-5.0%

-10.0%

-4.3%

**Highest Growth:** 

Lowest Growth:



-5.8%

orewa otahut

Otara

One Mahurangi

lennaket oretungs natural

Highest Day	Lowest Day	Average Day
Fri, 13 Jan	Sun, 01 Jan	\$722.6K
\$918.5K	\$422.5K	12.2K Transactions

All growth rates are compared with equivalent period last year, unless stated otherwise



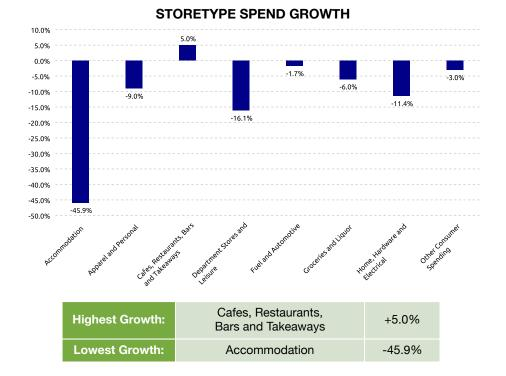
-2.4%

Puleton Takenting Person

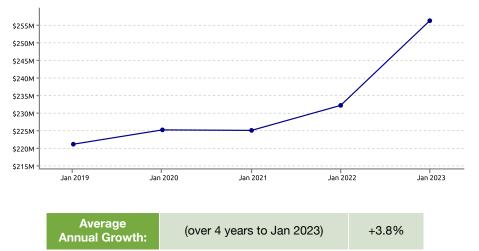
Porsonbi

+39.0%

-5.8%



#### SPEND OVER LAST 5 YEARS. YE JANUARY



#### CUSTOMER ORIGIN SPEND GROWTH -50.0% -25.0% 250.0% 300.0% 325.0% 350.0% 400.0% 425.0% 450.0% 150.09 200.09 225.0% 275.0% 375.0% 125.09 175.09 100.09 25.0% 50.0% 75.0% 0.0% **Rodney District** North Shore City Waitakere Citv Auckland City Manukau City Papakura District Franklin District Rest of New Zealand International

Highest Growth:International+410.8%Lowest Growth:Manukau City-31.5%

## **Reading the Report**

Data Source: This data is derived from Worldline terminal electronic card spending and represents estimated total cardholder spending in New Zealand.

Exclusions: Spending figures include GST; no allowance has been made for non-card purchases, online purchases or inflation.

Definitions: All parameters have been mutually agreed with the client and are the same as that used in the online Tool.

#### Copyright of Marketview Ltd.

Disclaimer: While every effort has been made in the production of this report, Marketview Ltd is not responsible for the results of any actions taken on the basis of the information in this report and expressly disclaim any liability to any person for anything done or omitted to be done by any such person in reliance on the contents of this report and any losses suffered by any person whether direct or indirect, including loss of profits.

For all enquiries, please contact us at info@marketview.co.nz or 04 472 1991.

